

Managing Performance through Financial Analysis

BizXcel's Financial Accelerator





Introduction The role of a financial leader is evolving

Finance leaders play a critical role in supporting companies navigate through unexpected challenges; today that is more obvious than ever. These leaders require data at their fingertips to provide performance insights to support growth, resilience and strategy both short term and long term. Since the introduction of the pandemic, there has been a tremendous pressure for organizations to adopt a digital transformation approach that manages the continuous change and uncertainty in business.

The role of a financial leader is evolving from simply gathering and analyzing data to managing the performance of an organization.

Finance is at the core of every organization.


Professionals are spending nearly 80% of their time manually inputting information into an excel spreadsheet, there is only 20% left to analyze the data and use it to their advantage.

The BizXcel financial accelerator creates a more efficient process to record, report, and organize all financial information, leaving organizations feeling more confident. After all, clean and concise financial reporting leads to successful business decisions.



Transformation Through Financial Analytics

According to Gartner, only 13% of organizations identify performance issues before they hit financials. By understanding what truly is driving numbers through drilling down using the subdimensions, charts, and line numbers to analyze what is taking place, organizations can identify the gaps in performance on a timely basis and make the necessary changes in real-time.



BizXcel | www.BizXcel.com © Copyright 2021 BizXcel™ Inc. All Rights Reserved.

Integration Budget and Forecast Accelerator

The financial accelerator easily integrates with the BizXcel budget/forecast accelerator providing a true comparative analysis against budget and forecast. Generate a future-looking financial report to see what the balance of the fiscal year, next 12 months, etc. will look like based on the forecast.

	Organizat	ion		Divisio	on		0	peratio
~	× 🗠 🐴 🖿	•						
Layer	Dimension	• 2017						
		January	February	March	April	Мау	June	July
1	- ABC Ins Co	186,542.86	185,606.14	184,471.34	159,884.41	185,751.12	180,860.60	180,
1.0	- Adjusting - Furniture and Equipment	3,850.00	3,850.00	3,850.00	3,850.00	3,850.00	3,850.00	3,
1.0.0	✓ Leases	1,925.00	1,925.00	1,925.00	1,925.00	1,925.00	1,925.00	1,
1.0.0.0	- Desktops and Laptops	1,925.00	1,925.00	1,925.00	1,925.00	1,925.00	1,925.00	1,
1.0.0.0.0	Property Casualty	1,925.00	1,925.00	1,925.00	1,925.00	1,925.00	1,925.00	1,
1.0.1	- Maintenance	1,925.00	1,925.00	1,925.00	1,925.00	1,925.00	1,925.00	1,
1.0.1.0	- Repairs and Maintenance	1,925.00	1,925.00	1,925.00	1,925.00	1,925.00	1,925.00	1,
1.0.1.0.0	Property Casualty	1,925.00	1,925.00	1,925.00	1,925.00	1,925.00	1,925.00	1,
1.1	→ Adjusting EDP & Statistical	62,092.46	62,092.46	62,092.46	41,116.27	66,982.98	62,092.46	62,
1.1.0		50,976.19	50,976.19	50,976.19	30,000.00	55,779.42	50,976.19	50,
1.1.0.0	✓ IT Expenses	50,976.19	50,976.19	50,976.19	30,000.00	55,779.42	50,976.19	50,
1.1.0.0.0	Property Casualty	50,976.19	50,976.19	50,976.19	30,000.00	55,779.42	50,976.19	50,
1.1.1	- Statistical Costs	11,116.27	11,116.27	11,116.27	11,116.27	11,203.56	11,116.27	11,
1.1.1.0	- OMIA Statistics	11,116.27	11,116.27	11,116.27	11,116.27	11,203.56	11,116.27	11
1.1.1.0.0	Property Casualty	11,116.27	11,116.27	11,116.27	11,116.27	11,203.56	11,116.27	11,
1.2	 Adjusting Employee Benefits 	39,900.00	39,900.00	39,900.00	39,900.00	39,900.00	39,900.00	39,

_					
					Select
ateg	pry		Operation S	ubcategory	Operation Item
					Q Operations Plan Revisions - Choose One to Edit Note
					Operations Budget 2017 BIZ20170928V\rstickle 2021-03-25T14
					Operations Budget 2017 BIZ20170928V\rstickle 2021-03-12T19
	August	September	October	November	Operations Budget 2016 BIZ20170928V\rstickle 2021-03-04T14
50	188,361.15	188,360.60	180,860.60	180,860.60	Operations Budget 2017 BIZ20170928V\rstickle 2021-02-28T14. Operations Budget 2015 BIZ20170928V\rstickle 2021-03-11T20
00	3,850.08	3,850.00	3,850.00	3,850.00	Operations Budget 2016 BIZ20170928V\rstickle 2021-02-27T11.
00	1,925.04	1,925.00	1,925.00	1,925.00	Operations Budget 2016 BIZ20170928V\rstickle 2021-02-27T10
					Operations Budget 2016 BIZ20170928V\rstickle 2021-02-28T14
00	1,925.04	1,925.00	1,925.00	1,925.00	Operations Budget 2016 BIZ20170928V\rstickle 2021-02-27T10
00	1,925.04	1,925.00	1,925.00	1,925.00	Operations Budget 2016 BIZ20170928V\rstickle 2021-02-27T11
00	1,925.04	1,925.00	1,925.00	1,925.00	
00	1,925.04	1,925.00	1,925.00	1,925.00	✓ × ≤
0	1,925.04	1,925.00	1,925.00	1,925.00	Note ID: Operations Budget 2017 BIZ20170928V\r
6	62,092.40	62,092.46	62,092.46	62,092.46	
9	50,976.19	50,976.19	50,976.19	50,976.19	Operations
9	50,976.19	50,976.19	50,976.19	50,976.19	
19	50,976.19	50,976.19	50,976.19	50,976.19	Added Equipment and Furniture budget for
27	11,116.21	11,116.27	11,116.27	11,116.27	2017.
27	11,116.21	11,116.27	11,116.27	11,116.27	
27	11,116.21	11,116.27	11,116.27	11,116.27	
00	39,900.00	39,900.00	39,900.00	39,900.00	
60	188,361.15	188,360.60	180,860.60	180,860.60	1

Optimization Save time, energy, and resources

Generate multiple versions of a financial statement with a click; redirecting time and efforts in analyzing reports and providing guidance, rather than being consumed in the consolidation process.

- Instant results across multiple user accounts
- Quick and easy data validation, no experience required
- Supports strategic discussions and decision-making
- Data security provisions

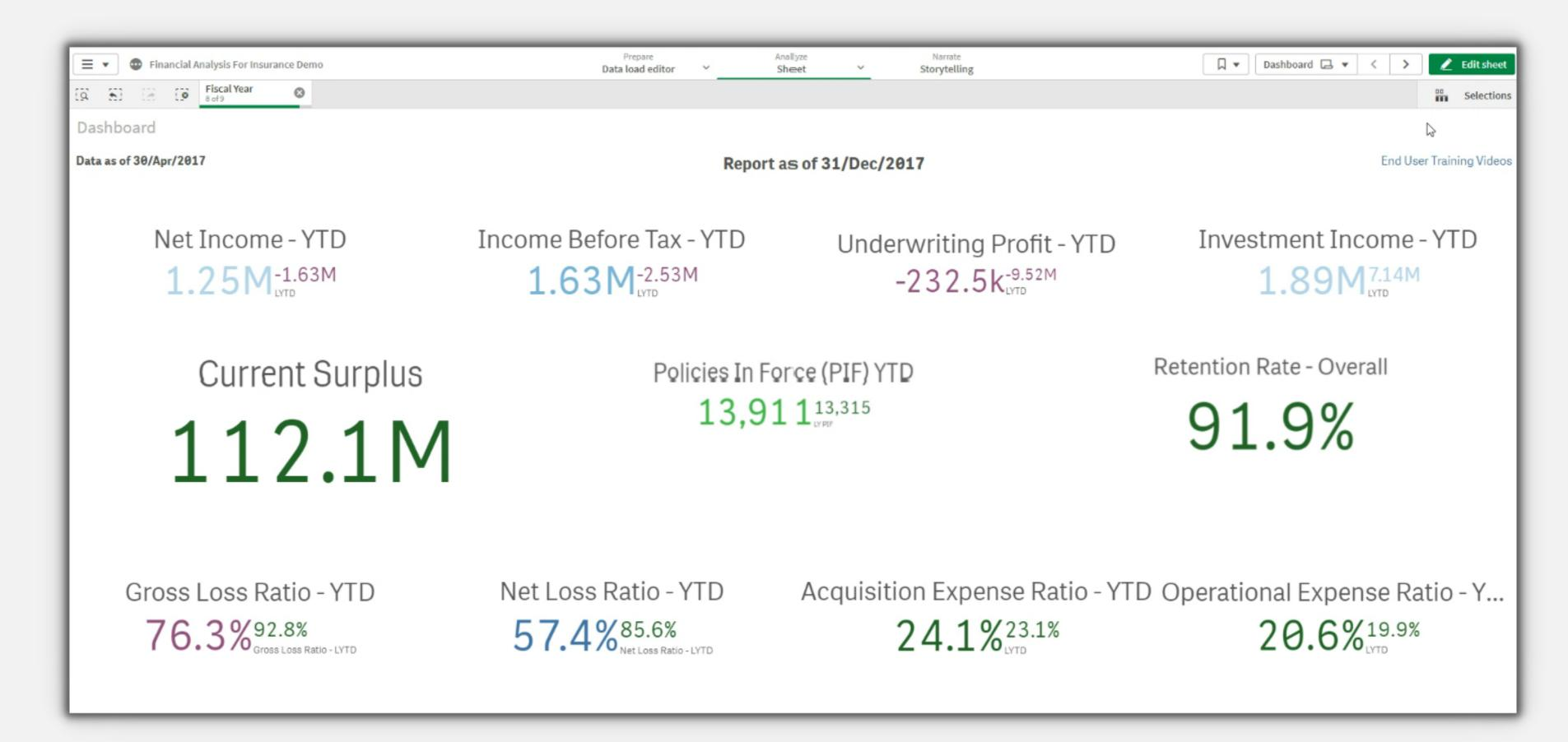
BizXcel | www.BizXcel.com © Copyright 2021 BizXcel™ Inc. All Rights Reserved.







Finance leaders can provide various versions of the financial report to various stakeholders in a matter of clicks. Finance can also give access to the specific audience so they can review the data whenever they want while maintaining access security.





Centralization **One Version of The Truth**

Generate multiple versions of a financial statement with a click; redirecting time and efforts in analyzing reports and providing guidance, rather than being consumed in the consolidation process.

- Instant results across multiple user accounts
- Quick and easy data validation, no experience required
- Supports strategic discussions and decision-making
- Data security provisions

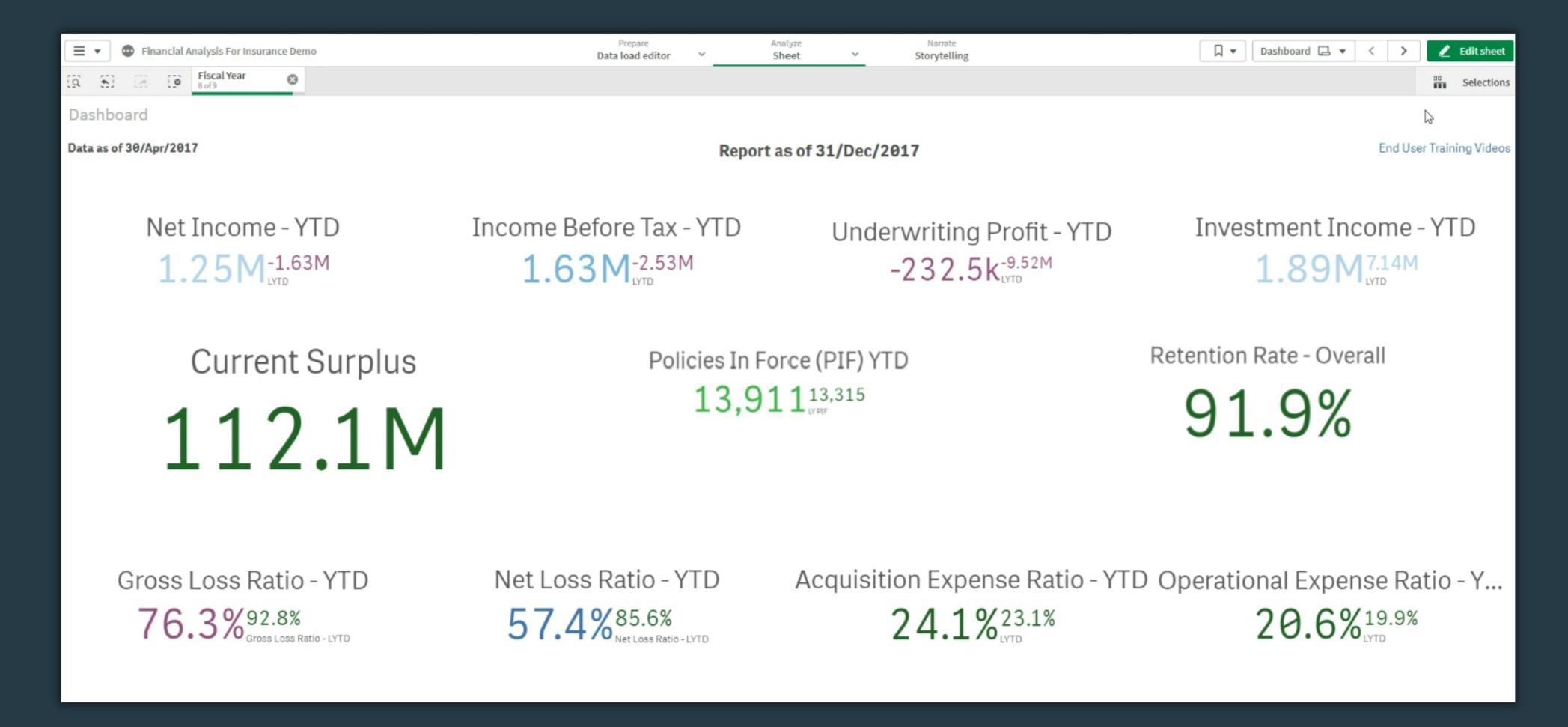


BizXcel | www.BizXcel.com © Copyright 2021 BizXcel[™] Inc. All Rights Reserved.



Custom Reporting **Through self-serve data**

Design the financial reports that best suit the needs of the organization. The Financial Accelerator can support multiple customized financial templates – created by the BizXcel team - for ease of use and accurate representation of your organization's financial situation. Every template that is used, is linked directly to your GL and Qlik Sense[®] accounts, allowing collaboration between all platforms.





BizXcel TM

We drive transformational change

We do what an organizational management consulting company should do – we make your job easier and your organization better.

BizXcel | www.BizXcel.com © Copyright 2021 BizXcel™ Inc. All Rights Reserved.

Follow us on Twitter & LinkedIn!



Connect with our team for a demo: sales@bizxcel.com